

MSZ-HC35VAB

Classic Inverter Heat Pump R410A Wall Mounted System

Mitsubishi Electric's new range of high specification, flat panel wall mounted models make use of inverter technology, whilst providing extremely good value for money, costing approximately 20% less than the MSZ-G equivalent. These units have extremely quiet sound levels, whilst also delivering economical air conditioning, with improved COP/EER figures.

Catechin filter is optional









Pictures not to scale

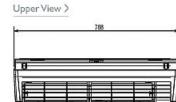
Product Details

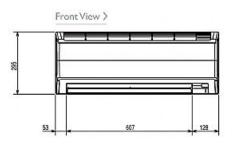
3.60 (0.90 - 4.80)
3.40 (1.00 - 3.70)
3.00 (0.75 - 4.00)
3.35 (1.00 - 3.65)
0.76
3.62 / 3.01
A/B
788
225
295
9
4.9-6.7-8-9.2 /5.2- 6.8-8.4-10.2
26-32-38-43 /26-32- 38-43
9.52 (3/8)
6.35 (1/4)
Fed by Outdoor Unit
Single
6
4

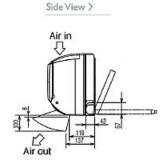
MUZ-HC35VAB Outdoor Unit	
Width - mm	684
Depth - mm	255
Height - mm	540
Weight - kg	25
Noise (dBA) (Heating /Cooling)	48 /47
Electrical Supply	220-240v, 50Hz
Phase	Single
Fuse Rating (BS88) - HRC (A)	16
SystemPower Input (kW) - Heating (Nominal)	0.995
SystemPower Input (kW) - Cooling (Nominal)	1.13
SystemPower Input (kW) - Heating (UK)	0.905
SystemPower Input (kW) - Cooling (UK)	0.904
Starting Current (A)	5.3
SystemRunning Current (A) - Heating / Cooling	4.8 / 5.3
Mains Cable No. Cores	3
Max Pipe Length (m)	10
Max Height Difference (m)	5
Charge (kg) - 7m	0.75

Dimensions

MSZ-HC35VAB

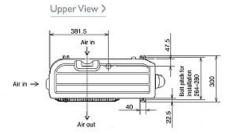


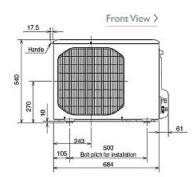


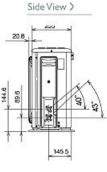


MSZ-HC25/35VA(8)

MUZ-HC35VAB







MUZ-HC25/35VA(B) / MUZ-GC25VA



Telephone: 01707 282880

Email: air.conditioning@meuk.mee.com Website: http://www.mitsubishielectric.co.uk/aircon

Mitsubishi Electric reserves the right to make any variation in technical specification to the equipment described, or to withdraw or replace products without prior notification or public announcement.

